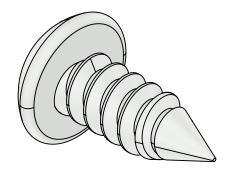
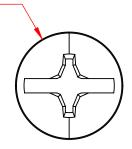
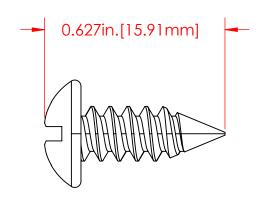
REVISIONS			
REV.	DESCRIPTION	DATE	APPROVED
Α	Redrawn in Solidworks	12/4/2023	RAS



 $\emptyset$  0.375in.[ $\emptyset$  9.53mm]





P/N 3880-000 #10 x 1/2" Combo Pan Head Sheet Metal Screw Zinc Plated Steel

## Part Material:

## Zinc Plated Steel

ALL DIMENSIONS GIVEN AS : INCH [METRIC] TOLERANCES UNLESS OTHERWISE SPECIFIED: HARDWARE PRODUCTS: ±.010" / ±0.25mm

PRINTED COPIES ARE NOT CONTROLLED

## PROPRIETARY AND CONFIDENTIAL

THE INFORMATION CONTAINED IN THIS DRAWING IS THE SOLE PROPERTY OF VTE INCORPORATED. ANY REPRODUCTION IN PART OR AS A WHOLE WITHOUT THE WRITTEN PERMISSION OF VTE INCORPORATED PROHIBITED.



## VTE INCORPORATED

5437 Robinson Road, P.O. Box 790 Pellston, Michigan 49769 USA

Telephone: 1-800-527-9256, 231-539-8000 Fax: 231-539-0914, EFax: 231-344-5914

**REV** 

DRAWN BY:

NAME **RAS** 12-4-23 CHECKED BY:

TITLE: DATE

DWG. NO.

Combo Pan Sheet Metal Screw

SIZE

DO NOT SCALE DRAWING

3880-000